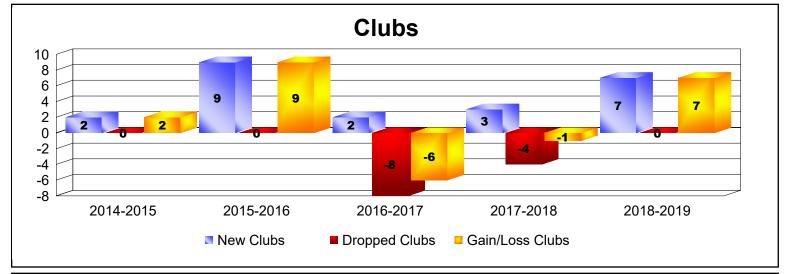
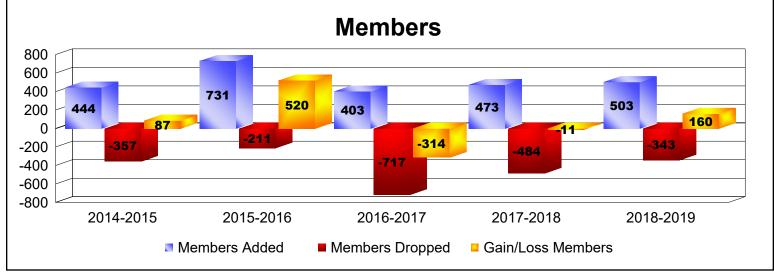
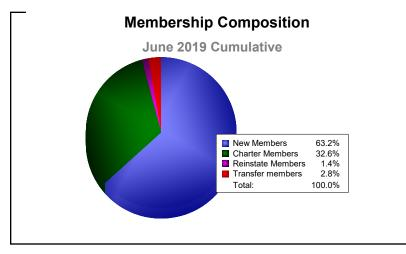
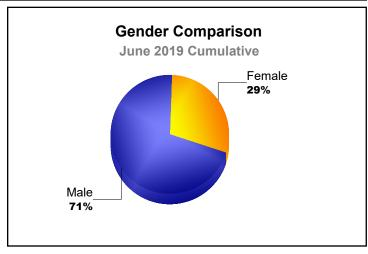
District 322 B2 As of June 2019 Cumulative

Year	New Clubs	Dropped Clubs	Gain/ Loss Clubs	New Members	Charter Members	Reinstate Members	Transfer Members	Total Member Added	Total Members Dropped	Gain/ Loss Members
2014-2015	2	0	2	360	51	27	6	444	-357	87
2015-2016	9	0	9	482	230	16	3	731	-211	520
2016-2017	2	-8	-6	303	52	13	35	403	-717	-314
2017-2018	3	-4	-1	396	62	11	4	473	-484	-11
2018-2019	7	0	7	318	164	7	14	503	-343	160
Average	5	-2	2	372	112	15	12	511	-422	88









MBR0065 Page 1 of 1 10/23/2019 1:29:18PM